Climate regulation, irrigation and mechanisation devices

Catalogue



Anjou Automation

INNOVATION IS PART OF OUR CULTURE

General terms and conditions of sale

(applicable from 1st December 2023)

1 - GENERAL TERMS AND CONDITIONS

Except in the case of a special, written agreement, all orders automatically imply the customer's acceptance of these conditions, notwithstanding any contrary clause which may appear in the customer's general terms and conditions of purchase.

2 - ORDERS - ESTIMATES

Orders only become final after written or tacit acceptance by ANJOU AUTOMATION, hereinafter referred to as "the Company". If an estimate is provided, the order only becomes final after returning the accepted estimate to the Company by post, fax or by any other means of transmission, within eight days of its issue. Any modification of an order or estimate shall be subject to a written agreement between the Company and the customer.

3 - DELIVERY TIMES

Deliveries are made according to supply and transport availabilities, in the order of arrival of orders and according to the indications provided by the Company in its acceptance. The Company is authorised to make total or partial deliveries. Delivery times are provided for information purposes and are not binding on the Company, especially in cases of force majeure or unforeseeable circumstances. No delay in delivery may give rise to the application of penalties or damages, to any withholding or the cancellation of the order. In any event, deliveries may only be made to a customer if it is up to date with its obligations vis-à-vis the Company.

4 - DELIVERIES

Prices are given excluding tax, ex-works, packaging included. Unless otherwise indicated in the order or on the accepted estimate, all orders are shipped excluding carriage. All costs of an express delivery shall be fully borne by the customer who makes such a request. Goods become the customer's property on leaving the Company's workshops, subject to the retention of title clause below. Consequently, all transport, customs, insurance and handling operations are carried out at the customer's expense and risk. The customer much check the compliance of the shipment, and for any damage or missing items and, if necessary, make the necessary reservations, by registered letter with acknowledgement of receipt and in the legal time limits, to the concerned bodies and carriers. The customer shall notify this to the Company. The return of a product must be subject to a formal agreement between the Company and the customer.

5 - WARRANTIES

The Company has a duty to deliver goods which comply with the contract and is liable for any lack of conformity which may exist on delivery. To comply with the contract, the product must:

- Be fit for any use usually expected of such goods and, when applicable, match the description given by the Company, and have the characteristics it presented to the customer in the form of samples or models;
- Have the qualities the customer can legitimately expect given the declarations made by the Company, in particular in its advertising;
- Or present the characteristics defined in mutual agreement between the parties;
- Or be fit for any special use required by the customer, which the Company has been informed of and accepted.

Electrical devices are guaranteed for one year from the date of purchase, against any manufacturing defect. The warranty entirely covers parts and labour. The warranty covers the replacement of any defective part, but does not cover breakages caused by dropping or knocks, deterioration caused by abnormal use, connection errors or non-compliance with the conditions of use indicated in the user guide.

6 - SALES TERMS AND CONDITIONS SPECIFIC TO THE "GREENHOUSE CLIMATE REGULATION" ACTIVITY

ANJOU AUTOMATION's climate controllers are not safety devices. Therefore, it is the responsibility of each buyer and/or operator to implement all control and alarm systems necessary for the security of its greenhouses (both for the structures and for the crops). The Company remains at the disposal of its customers or operators for all advice on this matter.

7 - PRICES

The prices and information appearing in the Company's catalogues or other advertising material are the sole responsibility of the Company, which reserves the right to make any modifications in the form, dimensions, materials or weight of its products presented or described, without any obligation to modify products previously delivered or already ordered. Goods are invoiced on the basis of the price in force at the time of the order. Payments are made to the Company's registered office. Unless otherwise stipulated, orders are payable in cash when the goods are collected, net and without discount. Any other payment terms must be subject to a prior agreement. In the absence of payment of a single term, all amounts due shall be immediately payable, without formalities, and shall be accompanied by a penalty equal to 3 times the legal interest rate. In addition, a flat-rate indemnity for recovery costs of an amount of 40 Euros will be automatically due, without formalities. If the recovery costs are higher than this flat-rate amount, an additional indemnity will be due, on the presentation of supporting documents. The Company may also suspend any further deliveries.

8 - RETENTION OF TITLE

The Company retains full ownership of the goods sold until payment in full by the customer. However, the risks of loss, theft or deterioration of the goods are borne exclusively by the customer as soon as they are made available to it. The non-payment of any amount when due may give rise to the claim of the existing goods.

9 - INTELLECTUAL PROPERTY

The designs, models, plans and estimates and, generally, the documents of any nature communicated by the Company are the exclusive intellectual property of the Company: they may not be communicated or executed without its written authorisation. They must be returned upon the Company's simple request.

10 - APPLICATION OF CONVENTIONS

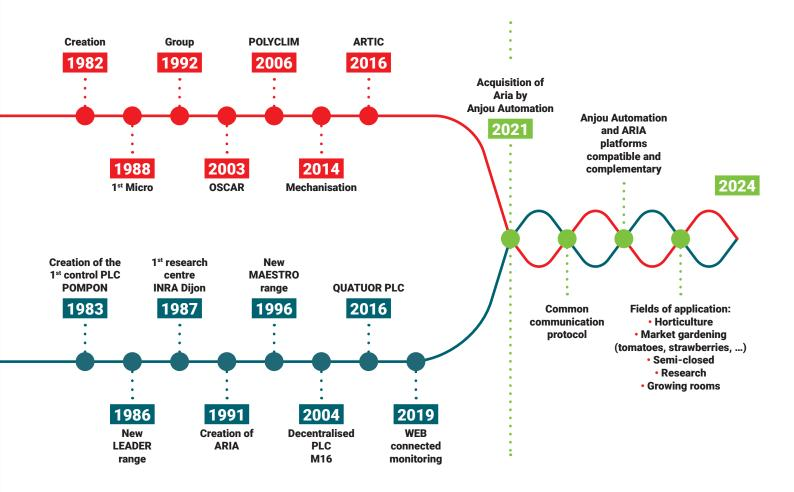
No delay, omission or tolerance by the Company in the exercise of one of its rights hereunder shall constitute a waiver by the Company to assert this right.

11 - ATTRIBUTION OF JURISDICTION

In the event of a dispute, the Company and the customer concerned shall settle it by means of arbitration carried out by a single arbitrator acting as amiable compositeur, chosen by common agreement or, otherwise, appointed at the request of the most diligent party by the President of the Commercial Court of Roche-sur-Yon. The parties waive any appeal and any recourse against the arbitral award which will be rendered final and undertake to comply therewith, without any enforcement procedure.

Anjou Automation

History





ARIA puts technology at the service of growing condition control. Its climate regulation systems for glass and plastic greenhouses and irrigation and fertilisation management can be customised to meet the most varied requirements.

From interfaced sensors, to PLCs and monitoring, ARIA masters the entire design, development and production chain, both for the electronics and the software, and thereby guarantees sustained bespoke and high end services.

Domaine de Villemorant Ecoparc de Sologne 41210 Neung sur Beuvron · FRANCE Tél. **02 54 95 67 67** info@ariafrance.fr

www.ariafrance.fr





anjouautomation.com



Anjou Automation was

created in 1982. It designs and manufactures regulation and automation equipment for sectors such as the agri-food, environment and automotive industries.

Based on techniques that use digital electronics and industrial IT, the business was able to develop innovating lines of standard products that are perfectly suited to user needs and is also available to create bespoke products.









Today, Anjou Automation is recognised all over the world for its greenhouse climate and irrigation regulators, its weather sensors and its Mechanisation line.

New in 2024

REMOTE ACCESS ON PREVIOUS GENERATION CONTROLLERS

p. 23

Take control of your previous-generation controllers remotely by phone, tablet or PC.



COMPATIBLE WITH:

- OSCAR
- MASTERCLIM
- MICRORAMPE
- POLYCLIM (except 200 product line)
- IRRI 12
- MAXICLIM NG

HARDWARE CONFIGURATION:

- ARTIC Sentinel (p.27)
- 4G BOX (p.23) + ANJOU DATA subscription

NEW RANGE OF ANJOU LIGHT DRIVE (ALD) GEAR MOTORS

р. 34

Lighter, more compact, easier to wire and with the same patented limit switch system.

APPLICATIONS:

- · Roll-up side ventilation
- · Direct rolling on a cart
- · Ridge ventilation / Shading screen
- · Shade spacer



ANJOU DATA: YOUR MACHINE TO MACHINE (M2M) SIM CARD

p. 2



www.anjou-data.fr

No more headaches when choosing your M2M subscription. Anjou Data offers a SIM Card + Secure Link subscription that meets your needs for connecting to your Anjou Automation controllers.

- One-year subscription
- Tacit renewal on the anniversary date
- · Offer tailored to your needs
- No need to visit a store or spend hours searching for the right subscription
- A secure link and your data protected

Anjou Automation activities

HORTICULTURE - MARKET GARDENING













AGRI-FOOD INDUSTRY



AUTOMOTIVE



MACHINERY



Contents

General terms and conditions of sale Anjou - Aria Company presentation Anjou Data concept Anjou Automation activities	2 3 4 5 6-7
CLIMATE Selection guide Available software functions Choosing the right regulator RGAP / CLIMTOP / VIGICALL POLYCLIM 2000 product line POLYCLIM NG KAIROS ARTIC	8-21 8 9 10-11 12 13 14-15 16-17
CONNECTIVITY Anjou Data 4G Box - SIMA Regulator display Supervision	22-27 22 23 24-25 26-27
SENSORS Indoor sensors Outdoor sensors	28-29 28 29
POWER Motor casings Power boxes Power cabinets MISSI range	30-33 30 31 32 33
MECHANISATION Side ventilation gear motor Ridge ventilation / shading gear motor Cart-mounted gear motor Shade spreading gear motor Manual gearboxes	34-45 34-35 36-37 38-39 40-41 42-43
Manual gearbox accessories Telescopic arms IRRIGATION Irrigation trolley management Selection guide	44 45 46-51 46 47
POLYPROG 12 - MICROFERTI	48
Anjou Fertil NERO PUMPING VIZIA Direct / soft start	49 50-51 52-55 53-53

SELECTION GUIDE

POLYCLIM 2000 PRODUCT LINE

- · Management of one climate
- Pre-defined functions depending on the model
- · Delivered with sensor
- · Built-in manual controls
- · Non-supervisable



More information on page 13

KAIROS

- Management of 1 to 6 climate zones depending on the number of outputs per zone
- Functions configurable depending on the project
- Embedded website and compatible with Supervision



More information on page 16

POLYCLIM NG

- Management of one climate zone several zones on specific configurations
- · Pre-defined functions with possibility of adding functions
- · Built-in manual controls
- Embedded website and compatible with Supervision



More information on page 14

ARTIC

- Management of 1 to 12 climate zones
- Irrigation, fertilisation and boiler room management
- Functions configurable depending on the project
- Embedded or box version
- Embedded web site and compatible with Supervision



More information on page 18

AVAILABLE SOFTWARE FUNCTIONS







	Functions	Description	Number of outputs
	Ventilation on 1 side	Regulation proportional to the ambient temperature Weather safety systems (wind and rain)	2
	Ventilation on both sides	Outside influences (wind, wind vane, outside temperature and sunlight) Temperature integration over 24 hours	4
	Shade screen / thermal screen	Shading mode depending on sunlight (Watt/m²) Thermal mode depending on the ambient temperature Outside influences (outside temperature)	2
	Heating ON/OFF	Thermostatic control according to the ambient temperature Possibility of managing a circulator at one water temperature separately from the unit heater	1
<u> </u>	Heating : 3-way valve + circulator	Proportional control according to the ambient temperature and the water circuit temperature Outside influences (wind, outside temperature and sunlight) Circulator control according to the water circuit temperature Temperature integration over 24 hours	3
FUNCTIONS AVAILABLE	Deshumidification	Regulation of the ambient hygrometry Influence on ventilation, heating and shading	-
IONS A	Inflation	Turbine operation control by "pulse and variation" Outside influence (wind speed)	1
FUNCT	Fog	Regulation proportional to the ambient temperature and/or hygrometry Influence on ventilation	1
	Air mixer	Thermostatic control depending on the ambient temperature and/or hygrometry Possible combination with heating operation	1
	Cooling	Control of a pump and 1 to 3 extractor pumps depending on the ambient temperature Influence on ventilation	2 to 4
	CO2	CO2 injection control by "pulse and variation" Influence on ventilation	1
	Clock	Starting by timer or according to the sensors connected (adjustable thresholds) Applications: photosynthetic lighting, irrigation, etc	1
	Alarm	Activation on passing a top or bottom threshold (temperature or hygrometry) or control malfunction (circuit, sensors disconnected, etc). Output normally closed when switching on	1

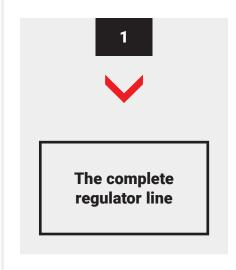
Choosing the regulator for your project



How many climate zones need to be managed?

A climate zone is a growing surface area (regardless of its size) in which the required climate is the same (temperature set point for example).

To simplify: 1 climate zone = 1 single temperature sensor





CHOOSING THE RIGHT REGULATOR

Which functions should be managed in the zones?

Functions corresponding to a pre-defined model of Polyclim 2000 product line (on page 13) or Polyclim NG (on page 14)



Functions that are outside the Polyclim 2000 and Polyclim NG line pre-defined standards



Calculate the number of outputs per zone

To calculate the number of outputs per zone, list your function per zone and indicate the number of outputs for each function (see table on page 9).

Then add up the total number of outputs used.

For multizone regulation, the zone that uses the most outputs must be taken into account.

For example: a project with 4 climate zones

Zone 1	
Roof ridge aeration x2	4
Shade	2
Heating ON-OFF	1
Total outputs	7

Zone 2	
Roof ridge aeration x1	2
Shade	2
Heating ON-OFF	1
V3V heating	3
Total outputs	8

Zone 3	
Roof ridge aeration x2	4
Heating ON-OFF	1
V3V heating	3
Total outputs	8

Zone 4	
Roof ridge aeration x2	4
Shade	2
Heating ON-OFF	1
V3V heating	3
Total outputs	10

As indicated above, the zone using the most outputs must be taken into account, in this case zone 4 with 10 outputs.

By referring to the Artic table (on page 18), we can see that the 4 zone / 16 output reference is needed

RGAP / CLIMTOP / VIGI'CALL



TEMPERATURE CONTROLLER

Temperature controller to control hot air generator heating. 230V supply with 2 adjustable thresholds and 2 dry contact outputs (NO+NO or NO+NF).

Supplied with a CAP0007 type temperature sensor.

RGAP with sensor

(2 NO) CLI0050

(1 NO+1 NC) CLI0051



CLIMTOP

BOX FOR SIMPLIFED VENTILATION CONTROL

Simplified ventilation control management. Built-in motor control and protection. Automatic thermostatic control -10 / +40° (supplied) and Pulse and Deviation timer.

CLIMTOP 1 for 1 motor with thermostat

CLI0907

CLIMTOP 2 for 2 motors with thermostats

CLI0909









THERMOSTAT

Thermostat, -10°C / +40°C, 1 reverser contact CLI0515



POLYCLIM 2000 PRODUCT LINE (NOT SUPERVISED)

POLYCLIM 2100



1 side ventilation



Inflation



Alarm



Interal manual mode

Ambient temperature sensor (supplied)

with temperature sensor

CLI5095



POLYCLIM 2150



Shading screen





Interal manual mode

Watt & Lux sensor (supplied)

with Watt & Lux sensor **CLI5096**



POLYCLIM 2000



2 sides ventilation



Inflation



Alarm



Interal manual mode

Ambient temperature sensor (supplied)

with temperature sensor **CLI5097**



POLYCLIM 2200



2 sides ventilation





Inflation



Alarm



Interal manual mode

Ambient temperature sensor (supplied)

with temperature sensor

CLI5098



SENSORS p. 29 Watt & Lux sensor **Temperature sensor CAP0007 CAP0018** Wind sensor Wind vane sensor **CAP0021 CAP0022**

Rain sensor

CAP0030



POLYCLIM NG (MAX. 13 OUTPUTS)

Adapt your Polyclim NG to your project

All Polyclim NGs have one month archiving and 4 period management. The 13th relay output must be the alarm.



	1st digit = Number of vents (1 to 4) - 2nd digit = without shading screen (0) or with shading screen									
	Designation	Number of ventilation(s)	Shading screen	On / OFF heating	Air mixer	Inflation	Nbr of used outputs	Nbr of outputs remaining	Reference	Price
	POLYCLIM NG 01		Χ				2	10	CLI7009	
	POLYCLIM NG 10	1		X	X	X	5	7	CLI7010	
ш	POLYCLIM NG 11	1	Χ	Χ	Χ	Χ	7	5	CLI7011	
ZONE	POLYCLIM NG 20	2		X	X	X	7	5	CL17020	
ATE 2	POLYCLIM NG 21	2	Χ	X	Χ	Χ	9	3	CLI7021	
MA	POLYCLIM NG 30	3		X	Χ	X	9	3	CL17030	
CLIM,	POLYCLIM NG 31	3	Χ	X	Χ	Χ	11	1	CLI7031	
-	POLYCLIM NG 40	4		X	Χ	Χ	11	1	CL17040	
	POLYCLIM NG 41	4	Χ	X		X	12	0	CLI7041	
	POLYCLIM NG 50	5		Χ		Χ	12	0	CL17050	

	POLYCLIM NG 01-2Z		1 by zone				4	8	CLI7118
	POLYCLIM NG 01-3Z		1 by zone				6	6	CLI7119
	POLYCLIM NG 01-4Z		1 by zone				8	4	CLI7120
ONE	POLYCLIM NG 10-2Z	1 by zone		1 by zone	1 by zone	X	9	3	CLI7102
ZΙΤ	POLYCLIM NG 10-3Z	1 by zone		1 by zone		X	10	2	CLI7103
	POLYCLIM NG 10-4Z-CH	1 by zone		1 by zone			12	0	CLI7104
	POLYCLIM NG 10-4Z-G	1 by zone				X	9	3	CLI7105
	POLYCLIM NG 11-2Z	1 by zone	1 by zone	1 by zone		Χ	10	2	CLI7110
	POLYCLIM NG 20-2Z	2 by zone		1 by zone		X	11	1	CL17202

Available options (depending on the remaining number of outputs)

Designation	Nbr of output(s)	Reference
3-way valve heating + circulator	3	CLI5500
FOG	1	CLI5503
C02	1	CLI5504
Cooling	2 to 4	CLI5505
Clock	1	CLI5506



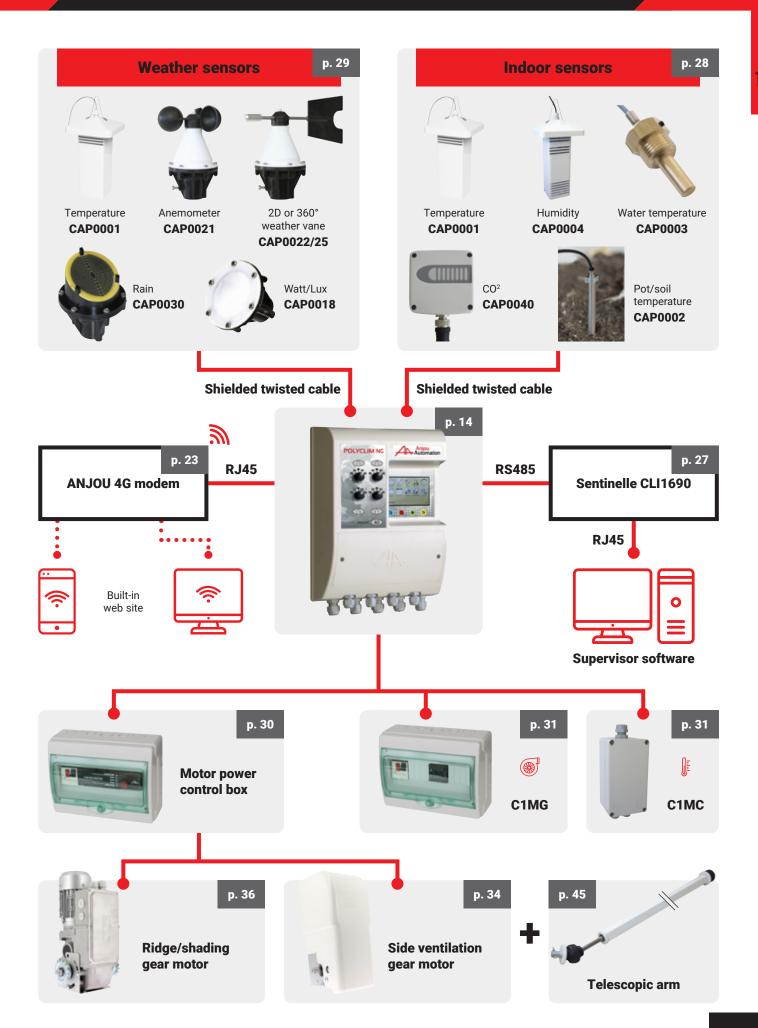
Now each Polyclim NG fitted with a 4-20mA sensor will have "/420" at the end of its reference.

Example: Polyclim NG 20 + temperature / humidity sensor (CAP0024) will have CLI7020/420 as its reference

If you operate using a sensor stock, please indicate the possible presence of a 4-20mA sensor in order to properly configure your Polyclim NG inputs

IMPORTANT: all the sensors must be 4-20mA in that case (water, pot and ambient sensors)

POLYCLIM NG INSTALLATION SYNOPSIS



KAIROS Regulator

The KAIROS regulator is a next generation climatic management computer. Between the Polyclim NG and the ARTIC, the KAIROS makes it possible to provide an ergonomic and cost effective solution for your multizone projects.

It has a colour touch screen and an embedded website providing the best browsing and the possibility of monitoring your installation remotely. Compatible with ARTIC supervision, the KAIROS is perfectly adapted to new or refurbishment projects. Its USB port can be used for easy software updates (new version, added function).

The KAIROS is delivered in kit form ready to be fitted into your control / power cabinet.



CLIMATE

- From 1 to 6 climate zones with 8 (6Z), 16 (4Z) or 24 (2Z) outputs
- Full weather management
- Boiler-room module (1 boiler + 1 transport)
- External fault management: 3 standard + 16 optional

SUPERVISION

- Compatible with ARTIC supervision
- · 4G access from embedded web site (see page 22-23)

ADVANTAGES

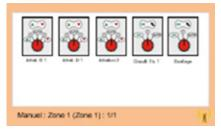
- · Instant zone temperature and weather displays
- · Easy icon access to menus and settings
- Value entry using a touch numeric keypad
- Setting backups and restores using the embedded website
- Software and configuration upgrades using a basic USB thumb drive
- Virtual manual mode: the 3 and 5 position switches for all functions are included on the screen

On its 5 inch colour touch screen, browsing through the KAIROS settings is fluid. The KAIROS includes one month of archives (alarms, events, statistics) and management of 4 periods.









KAIROS

KAIROS: CLIMATE MANAGEMENT

Climate management	8 outputs by zone CLI5808 / 01 - 06	16 outputs by zone CLI5816 / 01 - 04	24 outputs by zone CLI5824 / 01 - 02
1 zone - Ref /01	Х	Х	X
2 zones - Ref /02	X	X	X
3 zones - Ref /03	X	X	-
4 zones - Ref /04	X	X	-
5 zones - Ref /05	Χ	-	-
6 zones - Ref /06	X	-	-

KAIROS: BOILER ROOM MANAGEMENT

Boiler room module (management of 1 boiler + 1 transport) CLI5835

KAIROS: EXTERNAL FAULT MANAGEMENT

16 fault input module CLI1681

KAIROS: CABINET INSTALLATION

The HMI and input/output boards and built into a sheet metal cabinet (size depending on the configuration)

CLI5840

KAIROS: REMOTE ACCESS

See CONNECTIVITY tab

Web site view



ARTIC REGULATOR (12 X 24 OUTPUTS MAX.)

Regulator ARTIC

The ARTIC REGULATOR is a latest generation climate and Fertilisation / Irrigation management computer. It is compatible with ANJOU AUTOMATION line sensors and can be connected to the Sentinelle ARTIC. Its wide, colour touch screen makes its configuration and the use of its data both simple and userfriendly. Its processor power makes regulation accurate and effective. Its onboard SD card makes it possible to locally store data safely for easy use. Its USB port can be used for easy software updates (new version, added function).



CLIMATE

- From 1 to 12 zones with 8, 16 or 24 outputs
- Boiler room module (3 boilers, 3 transports, cascade, storage tank)
- · Weather management

IRRIGATION

- Up to 40 groups
- Management of 6 to 94 valves
- · Management of 2 to 18 motors (master valve, pump, mixers, etc.)
- · Management of 2 stations: fertilisation and clean water
- Other characteristics: identical to the NERO (see page 50)

THE PLUSSES:

- · Zone temperature, weather, station status at a glance
- Easier access to menus and settings using icons and tree structure navigation
- · Value entry using a numeric keypad
- Configuration copy and restore (from one zone to another)
- · Data archival (events, alarms, etc.) for an unlimited period
- 100% compatible with current supervision
- · Software or configuration upgrades using a USB stick

Equipped with a 7 inch, colour touch screen, it is as easy to use as a tablet. It is fitted with SD card memory making it possible to record almost unlimited temperatures, events and alarms.

Updates are very easy: just connect a USB stick.





ARTIC - CLIMATE / IRRIGATION / FERTILIZATION

ARTIC: CLIMATE MANAGEMENT

Climate management	8 outputs by zone CL16308 / 01 - 12	16 outputs by zone CLI6316 / 01 - 12	24 outputs by zone CLI6324 / 01 - 12
1 zone - Ref /01			
2 zones - Ref /02			
3 zones - Ref /03			
4 zones - Ref /04			
5 zones - Ref /05			
6 zones - Ref /06			
7 zones - Ref /07			
8 zones - Ref /08			
9 zones - Ref /09			
10 zones - Ref /10			
11 zones - Ref /11			
12 zones - Ref /12			

ARTIC: IRRIGATION MANAGEMENT

16 channels module (Valve or motors)

PRO1007



Irrigation cabinet for ARTIC PRO1009

ARTIC: FERTILIZATION MANAGEMENT

8 channels injection module for venturi lines

PR01001

2 analogs outputs 0/10V module for fertiliser / acid / Pressure regulation

PR01003

8 dry contacts inputs / 8 analogs inputs module $\,$

PRO1008

EC sensor 0/10ms with screw mounting

PR01011

PH sensor 0/10 with screw mounting

PR01012

Interface EC sensor module, digital calibration

PR01013

Interface PH sensor module, digital calibration

PRO1014

Drainage (6 tanks) / pre-mixing (1 valve) module

PRO1015

ARTIC - BOILER ROOM & SUPERVISION

ARTIC: BOILER ROOM MANAGEMENT

Boiler room module (management of 3 boilers + 3 transports)

CLI6035

Boiler room + open buffer module (management of 3 boilers + 3 transports + "open buffer" type storage tank)

CLI6036

ARTIC: SUPERVISION

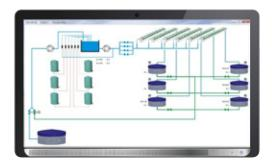
Artic monitoring software for a single Artic (if several Artic in supervision, see ref. CLI1690 p.27)

CLI1650

Supervision view







ARTIC: EXTERNAL DEFAULT MANAGEMENT

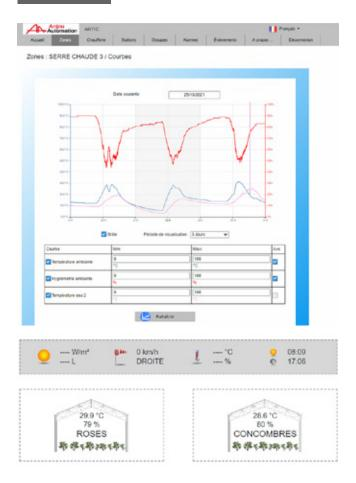
16 fault input module

CLI1681

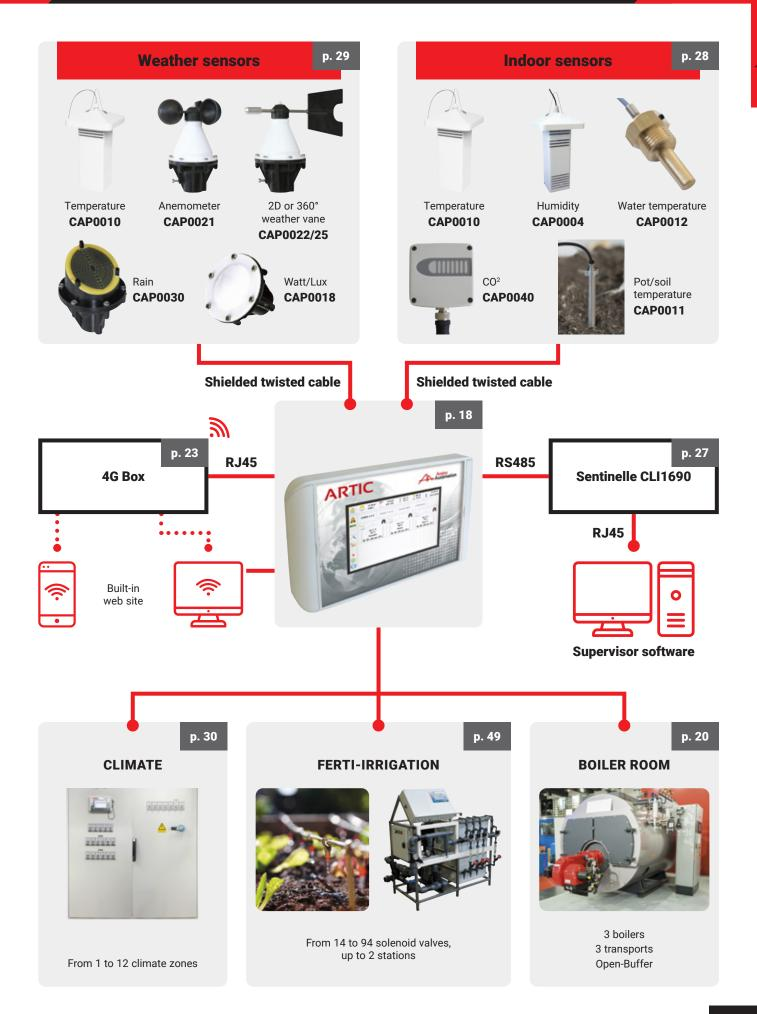
ARTIC: REMOTE ACCESS

See CONNECTIVITY tab

Web site view



ARTIC INSTALLATION SYNOPSIS



Your Machine To Machine (M2M) SIM card from Anjou Data

No more headaches when choosing your M2M subscription. Anjou Data offers a SIM Card + Secure Link subscription that meets your needs for connecting to your Anjou Automation controllers.

CLI1695

- · One-year subscription
- · Tacit renewal on the anniversary date
- · Offer tailored to your needs
- No need to visit a store or spend hours searching for the right subscription
- · A secure link and your data protected

Cultures connectées par Anjou Data

Argent l'accesser l'oble de l'accesser l'acc

Your M2M subscription: www.anjou-data.fr

End-user subscription

TUTORIAL USING AN ANJOU 4G MODEM

Step 1: SIM card



Anjou Data Subscription (see prerequisites)

Step 3: Open VPN



Installation on PC / Smartphone / Open VPN tablet (free)

Step 2: Setting



4G modem configuration using the SIM card (see regulator doc)

Step 4: Customer file



Open VPN configuration using the customer file supplied by Anjou Data

4G BOX / SIMA

4G BOX

 4G access point for a single regulator. Provides the connection to the embedded website. If there is a need to access the embedded website for two or more controllers, a SIMA is required

4G BOX

CLI1665



SIMA: STAND-ALONE ALARM SYSTEM + 4G ACCESS

- Control box separate from the regulators and programmers
- SIMA configuration on colour touch screen and on embedded website
- Text message of alarm contact on connected regulators sent
- Possibility of connecting 48 external faults (thermostat, level measurement, circuit breaker, etc.)
- · 4G access to connected regulator embedded websites
- Up to 10 users
- · Priority management
- Up to 11 sequences

SIMA box

CLI1680

16 fault input module

CLI1681

48 défauts maximum



REMOTE ACCESS ON PREVIOUS GENERATION CONTROLLERS

Take control of your previous-generation controllers remotely by phone, tablet or PC.



COMPATIBLE WITH:

- OSCAR
- MASTERCLIM
- MICRORAMPE
- POLYCLIM (except 200 product line)
- IRRI 12
- MAXICLIM NG

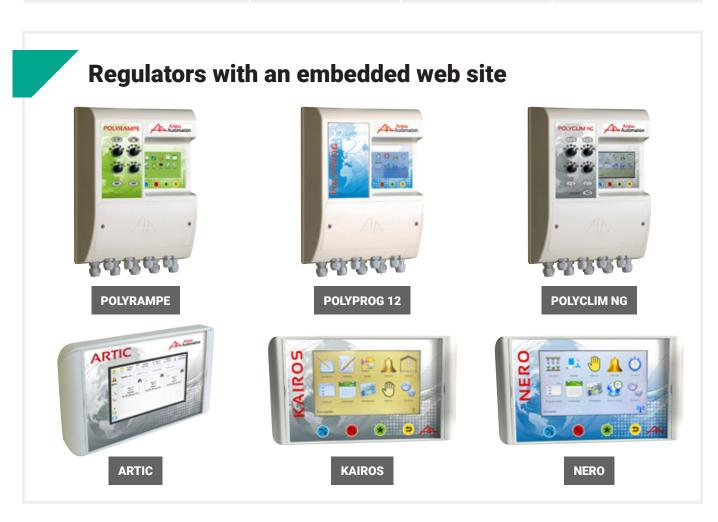
HARDWARE CONFIGURATION:

- ARTIC Sentinel (p.27)
- 4G BOX (p.23) + ANJOU DATA subscription

REMOTE VIEWING REGULATOR

Display supports for your regulator

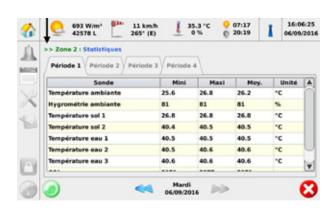
FUNCTIONS	REGULATOR SCREEN	EMBEDDED WEBSITE	MONITORING
Real time sensor / probe data	х	х	X
Set point display / update	x	x	x
Alarm display and reset	x	x	x
Statistics display	Min / max value/ daily average	Min / max value/ daily average	Tables / charts
Event / alarm archival	1 month	1 month	Unlimited
Parameter import / export	-	x	X
Remote access (PC, smartphone, tablet)	-	X (subject to conditions)	X (subject to conditions)
Data extraction	-	-	X
Custom window creation	-	-	x



REMOTE VIEWING REGULATOR

Regulator screen



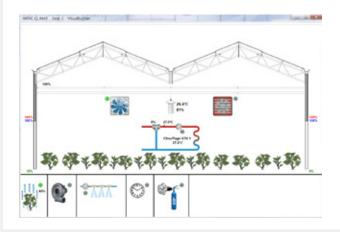


Embedded website



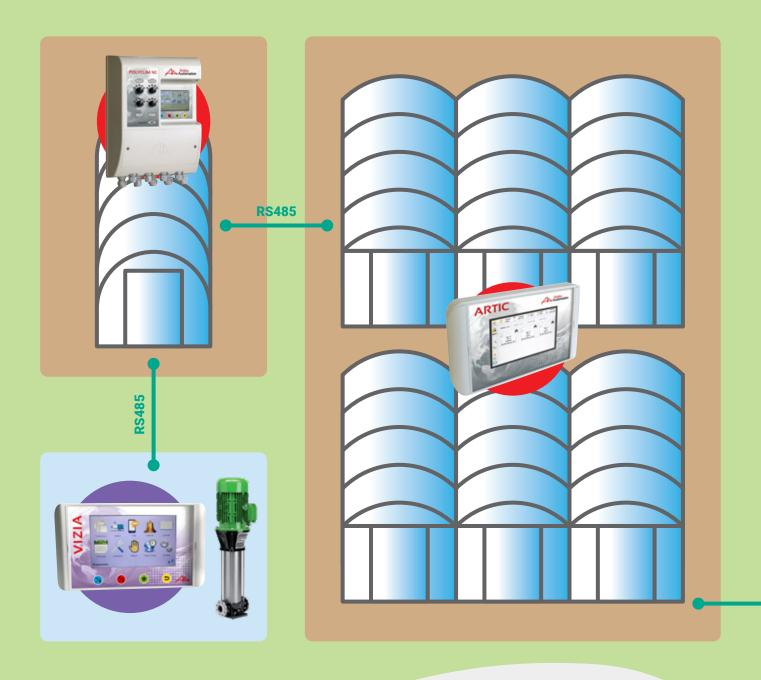


Monitoring software





MONITORING SYNOPTIC



SENTINELLE

Sentinelle is a communication gateway between the regulator networks (POLYCLIM, KAIROS, POLYRAMPE, ARTIC, NERO, VIZIA and POLYPROG 12) and the Ethernet office computer network. In addition, it provides:

- The collection of all the settings and data from the connected regulators.
- The archival of this data locally on an SD card (without a connected computer)
- As an option: Alarm management by sending SMS messages

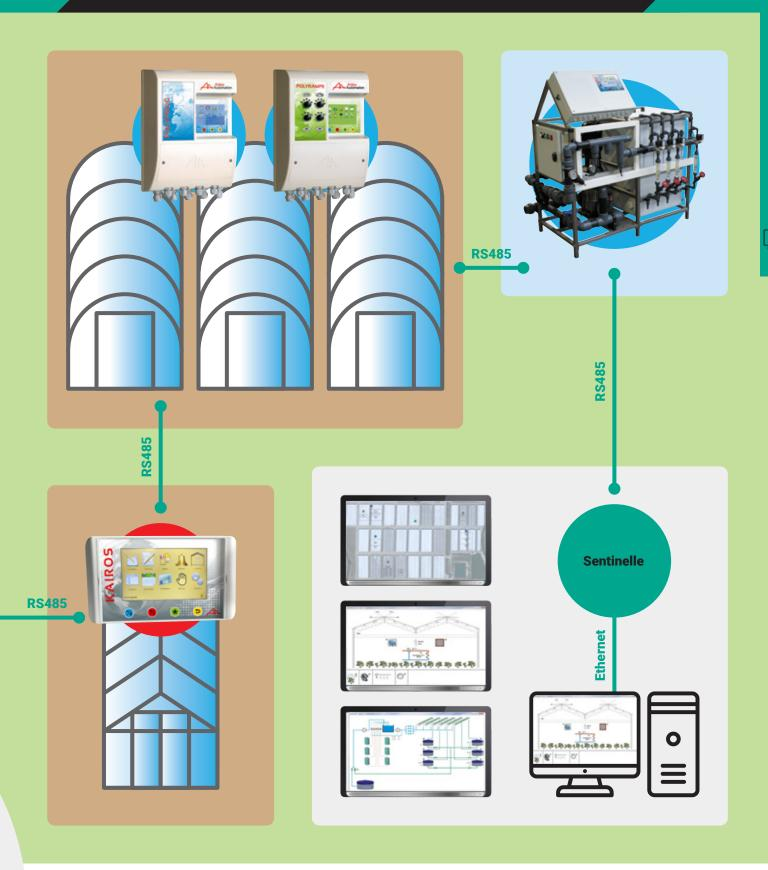
MONITORING SOFTWARE

The 4G Monitoring Software (climate and irrigation) enables:

- A real time overview of the installation. The latter can be customised for each site.
- The display and modification of the settings for the connected regulators.
- The real time viewing of the measurements from the different sensors, the regulations statuses, etc. in summery or table format...
- The use of the data recorded by Sentinelle (measurements, events) in the form of graphs, chronograms or tables.
- The creation and use of windows allowing the display and update of the most commonly used settings.
- Settings backup and restore.
- · Settings copies.
- Multi-user management.
- · As an option: the alarm system settings.

CONNECTIVITY

MONITORING SYNOPTIC





SENTINELLE + supervision software CLI1690



WEB SUPERVISION AND ALARM ACCESS

4G Box CLI1665

INSIDE SENSORS

AMBIENT TEMPERATURE, HUMIDITY AND COMBINED SENSOR

Ambient temperature sensor, type NTC 5kOhms

CAP0001

Ambient temperature sensor type 4-20 mA

CAP0010

Relative humidity sensor, 4 / 20 mA output

CAP0004

Ambient temperature + humidity sensor, PT 100 / 2 x 4-20mA type

CAP0024



WATER PROBE

Water temperature probe, type CTN 5kOhms

CAP0003

Water temperature applise probe, type CTN 5kOhms

CAP0003.A

Water temperature probe, type PT 100 / 4-20 mA

CAP0012

Water temperature applies probe, type PT 100 / 4-20 mA ${\sf CAP0012.A}$



POT / SOIL PROBE

Pot / soil probe, type CTN 5kOhms

CAP0002

Pot / soil probe, type PT 100 / 4-20 mA

CAP0011



CO² SENSOR

- Range 0 5000 ppm
- 4-20 mA output
- · For use in greenhouses or breeding farms

CAP0040



CERBERE MODULE

 Inclinometer in watertight enclosure for accurate and reliable measurement of greenhouse vent opening angles. Secured rapidly by 2 screws directly to the vent structure – no adjustment, no wear. Replaces copy potentiometers. 2-wire 4-20 mA output signal (others on request). Adjustable measurement range - 55° to +55°

4/20 mA output

CAP0060



OUTSIDE SENSORS

SUNLIGHT & LUMINOSITY SENSOR

Watt/m² sunlight sensor

• Range 0-1500 W/m2, 4/20 mA output

CAP0013

Luminosity (lux) sensor

• Range 0-100 KLux, 4/20 mA output

CAP0017

Watt/m² + Lux sensor - 2 x 4/20 mA outputs

• Range 0-1500 W/m2 / 0-100 KLux

CAP0018



WIND VANE SENSOR

• Wind vane sensor, 2 directions

CAP0022

• 0-360° wind vane, 4/20 mA output

CAP0025



INCLINED RAIN SENSOR

• Rain sensor, carbon cell, 1 dry contact (0.5 A under 24 V)

CAP0030



WIND SENSOR

• Wind speed sensor, 2-wire frequency output

CAP0021



RAIN GAUGE

Mesures rainfall in mm Accuracy of 0,2 mm Dry contact output

CAP0026



C₁MA

SINGLE-MOTOR AUTOMATIC MODE POWER UNIT

- Unit providing power interface for control of 1 ventilation motor or screen
- · Inversor contactor + circuit breaker, limit switch management
- · 24 VAC control unit
- · Power: 400 V, 3-phase (others on request)

C1MA 1/1,6A

PUI0001

C1MA 0,6/1A

PUI3003



C2MA

POWER BOXES: 2 AUTOMATIC MODE MOTORS

- Power interface control box to control 2 ventilation motors or screen motors
- · Inverter contactors + circuit breakers, limit switch management
- · 24Vac control
- · Power: 400 V TRI (others on request)

C2MA 1-1,6A

PUI3043

C2MA 0,6-1A

PUI0014



C1MA/SA

SINGLE-MOTOR MANUAL MODE UNIT

- · Unit providing power interface for local control of 1 motor
- · Inversor contactor + circuit breaker, limit switch management
- · Control in local mode only: Open / Off / Close
- Power: 400 V, 3-phase (others on request)

C1MA / SA 1/1,6A

PUI0004

C1MA / SA 0,6/1A

PUI3013



C2MA/SA

POWER BOXES: 2 MANUAL MODE MOTORS

- Power interface control box to control 2 ventilation motors or screen motors
- · Inverter contactors + circuit breakers, limit switch management
- · 24Vac control
- Power: 400 V TRI (others on request)

C2MA/SA 1-1,6A

PUI3053

C2MA/SA 0,6-1A

PUI0027



C1MA/SA/AUTO

SINGLE-MOTOR MANUAL AND AUTOMATIC MODE

- Unit providing power interface for control of 1 ventilation motor or screen in local switched mode or remotely (as for C1MA).
- · Inversor contactor + circuit breaker, limit switch management
- 24 VAC remote control unit
- Power: 400 V, 3-phase (others on request)

C1MA / SA / AUTO 1/1,6A

PUI0005

C1MA / SA / AUTO 0,6/1A

PUI3023



C2MA/SA/AUTO

POWER BOXES: 2 MANUAL AND AUTOMATIC MODE MOTORS

- Power interface control box to control 2 ventilation motors or screen motors
- · Inverter contactors + circuit breakers, limit switch management
- 24Vac control
- Power: 400 V TRI (others on request)

C2MA/SA/AUTO 1-1,6A

PUI3063

C2MA/SA/AUTO 0,6-1A

PUI0028



Š

POWER CABINETS

MONO/TRI BOX

SINGLE-PHASE POWER SUPPLY BOX

- · Power interface control box for ventilation or screen motor control
- · Contactor + circuit breaker, limit switch management
- · Local control for SA & SA/AUTO versions
- · Box for single-phase 220v power supply

C1MA MONO/TRI

PUI0016

C1MA/SA MONO/TRI

PUI0017

C1MA/SA/AUTO MONO/TRI

PUI0018



3WV + PUMP

POWER INTERFACE CONTROL BOX FOR A CIRCULATION PUMP AND A 3-WAY VALVE

- Power interface control box for a circulation pump and a 3-way valve
- Pump controlled by circuit-breaker + contactor, 3-way valve output either 24VAC or 230VAC. 2 selectors for manual / automatic commands
- · Automatic command input using a dry contact, 24VDC or 24VAC

3WV + PUMP

PUI0009



For your 220V single-phase electric installations

Compatible with all Anjou Automation gear motor ranges

C1M C

INTERFACE UNIT FOR 1 HOT AIR GENERATOR

- Unit providing power interface between heating control and heater
- · Connected in place of thermostat
- \bullet 24 VAC remote control only Dry contact relay output

C1MC

PUI0003



AABFR SINGLE OR THREE-PHASE

SIMPLIFIED INFLATION MANAGEMENT FOR SINGLE OR THREE-PHASE INFLATION TURBINE

- AABFR single or three-phase: simplified inflation management for single or three-phase inflation turbine
- · Built-in circulator circuit breaker and contactor
- · Adjustable pulses and intervals
- Integrated manual operation

MONO 230VAC

CLI0906

TRI + N 400VAC 0,4/0,6A

CL10905



C1M G

POWER UNIT FOR 1 INFLATION TURBINE

- \bullet Unit providing power interface for control of inflation turbine
- Contactor + circuit breaker
- · Low-voltage, 24 VAC control unit
- Power: 400 V, 3-phase (others on request)

C1MG 0,4/0,6A

PUI0002

C1MG 0,25/0,4A

PUI3031



POWER CABINET

MODULAR CABINETS



- · Power interface control box for inflation fan control
- Contactor + circuit breaker
- · 24Vac control
- Power: 400 V TRI (others on request)

7-motor cabinet
PUI0307
8-motor cabinet
PUI0308
9-motor cabinet
PUI0309
10-motor cabinet
PUI0310
11-motor cabinet
PUI0311
12-motor cabinet
PUI0312

INDUSTRIAL CABINETS

Custom cabinet

Thanks to an equipped wiring workshop, Anjou Automation is capable of meeting your specific electric cabinet requirements for sectors such as:

- · Greenhouse climatic management
- · Agricultural irrigation
- · Drainage
- · Miscellaneous automation

From creating the wiring diagram to wiring the cabinet, we propose a turnkey solution for your electric project

Compliant with applicable standards, our cabinets can be delivered with one of our regulators embedded in the facade.

Please contact us directly for any request for information or quotations

A specific request? Contact us!

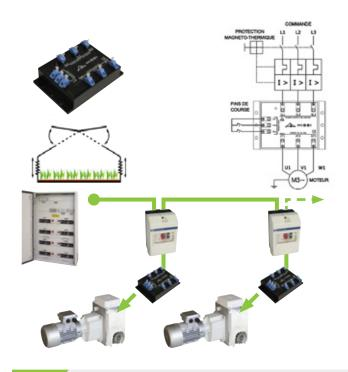
MISSI RANGE

MISSI

- Three phased motor control module controlled by the power line. 200-500V three phased 50-60Hz power supply
- Motor output 3A max category Ac53a. 2 "open close" limit switch inputs.
- MISSI combines the limit switch inputs with the power supply phase rotation.
- Elimination of remote control cables, gear motor safety limit switches and phase checking relays.

MISSI + circuit breaker in a control box

PUI0708

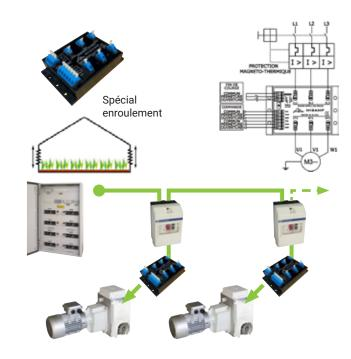


MISAMP

- Three phased inverter module. 200 500V 50-60Hz power supply. Motor output 3A max category Ac53a.
- 24Vac remote control on 3 wires (common, open, close)
- Fitted with a current check on the motor line, it can cut the control if there is an overload (winder jam,...).
- · 2 "open close" limit switch inputs
- It can eliminate the winder motor limit switches (depending on the installation configuration).

MISAMP only

PUI0500



MISSILS

- $\, \cdot \,$ Three phased motor control module controlled by the power line. 200-500V three phased 50-60Hz power supply
- Motor output 3A max category Ac53a. 2 inputs for an inclinometer sensor with magnetic detection
- for "limit switch" management.
- MISSI LS combines the values measured by the inclinometer sensor with the power supply phase rotation.
- $\, \cdot \,$ The "open limit switch" is set using 2 rotating switches (100 possible positions) to set the maximum angular position.
- The "close limit switch" is set by adjusting the magnet position on the greenhouse frame.
- Elimination of remote control cables, gear motor limit switches and phase checking relays.

MISSI LS + magnet + sensor in a control box

PUI0707



MISSI RANGE

- Built into the Anjou Automation gear motor
- Pre-wired between the limit switch and the motor UVW and MISSI terminals

MISSI option

MEC1160



MISSI LS option

MEC1163



MISAMP option

MEC1162



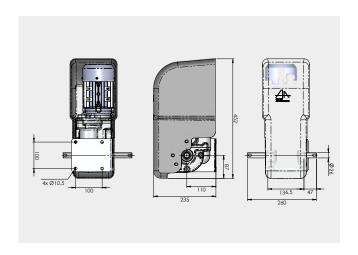
GEAR MOTORS FOR ROLL-UP VENTILATION

A line of gear motors to mechanise all your roll-up ventilation on your tunnel and multi-span greenhouses using telescopic arms.

ANJOU LIGHT DRIVE (ALD)







Reference	Torque	Rotation speed	Power	Current at 3 x 400V / 50HZ at 3 x 460V / 60HZ	Current at 3 x 230V / 50HZ at 3 x 280V / 60HZ	Weight	Price
MEC1300	160 Nm	5 TR / Min	0,25kW	0,9A	1,6A	17kg	

∰ MECHANIZATION

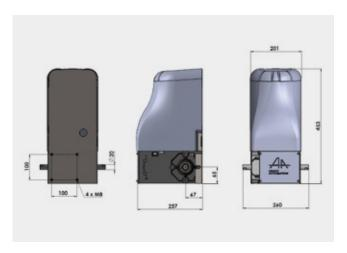
GEAR MOTORS FOR ROLL-UP VENTILATION

ANJOU ORIGINAL DRIVE (AOD)









Reference	Torque	Rotation speed	Power	Current at 3 x 400V / 50HZ at 3 x 460V / 60HZ	Current at 3 x 230V / 50HZ at 3 x 280V / 60HZ	Weight	Price
MEC1200	160 Nm	5 TR / Min	0,25kW	0,9A	1,6A	22kg	
MEC1201	160 Nm	2,8 TR / Min	0,25kW	0,9A	1,6A	22kg	

GEARMOTOR FOR ROOF VENTILATION AND SHADING

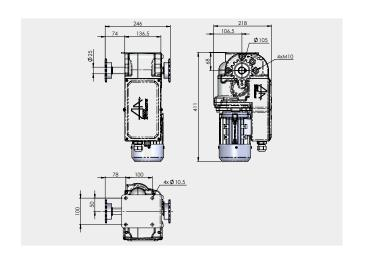
A line of gear motors to mechanize all your ridge vents and/or motorize your shading system.

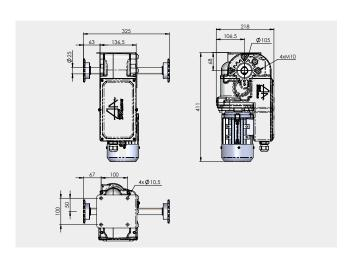
ANJOU LIGHT DRIVE (ALD)



DESCRIPTION:

- · Sealed construction in aluminium casing
- Non reversible load
- Manual backup operation on electric motor
- No-tool adjustable limit switch
- Phase inversion check (If MISSI option)
- 33 rotation working stopper stroke for vents and 100 rotations for shade
- · Ø32 or Ø34 tubular chain coupling
- Two possible fixtures: side and back
- Silent running
- Housing provided to add the MISSI AA line





Reference	Torque	Rotation speed	Power	Current at 3 x 400V / 50HZ at 3 x 460V / 60HZ	Current at 3 x 230V / 50HZ at 3 x 280V / 60HZ	Weight	Large version reference	Price	
MEC1510-32/34	280 Nm	2,8 TR / Min	0,25kW	0.0514W	0.04	1.64	171	MEC1510L-32/34	
MEC1511-32/34	160 Nm	5 TR / Min		W 0,9A	1,6A	17kg	MEC1511L-32/34		

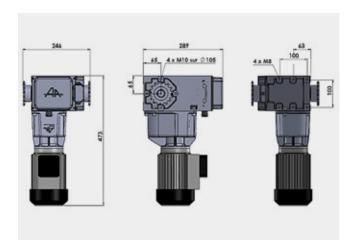
GEARMOTOR FOR ROOF VENTILATION AND SHADING

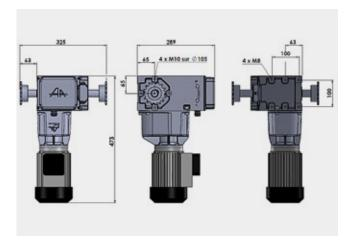
ANJOU ORIGINAL DRIVE (AOD)



DESCRIPTION:

- · Sealed construction in aluminium casing
- · Non reversible load
- · Manual backup operation on electric motor
- No-tool adjustable limit switch
- Phase inversion check (If MISSI option)
- 33 rotation working stopper stroke for vents and 100 rotations for shade
- Ø32 or Ø34 tubular chain coupling
- Two possible fixtures: side and back
- Silent running
- Housing provided to add the MISSI AA line





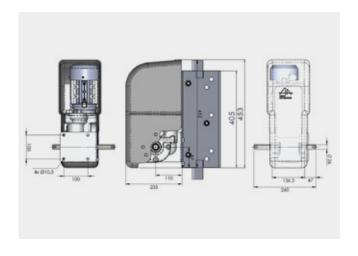
Reference	Torque	Rotation speed	Power	Current at 3 x 400V / 50HZ at 3 x 460V / 60HZ	Current at 3 x 230V / 50HZ at 3 x 280V / 60HZ	Weight	Large version reference	Price
MEC1400-32/34	400 Nm	2,8 TR / Min	0,37kW	1,1A	1,9A	24kg	MEC1400L-32/34	
MEC1401-32/34	400 Nm	1,8 TR / Min	0,25kW	0,9A	1,6A	24kg	MEC1401L-32/34	
MEC1402-32/34	350 Nm	5 TR / Min	0,55kW	1,5A	2,6A	24kg	MEC1402L-32/34	
MEC1403-32/34	250 Nm	2,8 TR / Min	0,25kW	0,9A	1,6A	24kg	MEC1403L-32/34	
MEC1404-32/34	200 Nm	3,6 TR / Min	0,25kW	0,9A	1,6A	24kg	MEC1404L-32/34	
MEC1405-32/34	550 Nm	2,8 TR / Min	0,55kW	1,5A	2,6A	24kg	MEC1405L-32/34	
MEC1406-32/34	240 Nm	5 TR / Min	0,37kW	1,1A	1,9A	24kg	MEC1406L-32/34	
MEC1407-32/34	160 Nm	5 TR / Min	0,25kW	0,9A	1,6A	24kg	MEC1407L-32/34	

GEARMOTOR ON TROLLEY

ANJOU LIGHT DRIVE (ALD)







Reference	Torque	Rotation speed	Power	Current at 3 x 400V / 50HZ at 3 x 460V / 60HZ	Current at 3 x 230V / 50HZ at 3 x 280V / 60HZ	Output shaft for	Weight	Price
MEC1313	160 Nm	5 TR / Min	0,25kW	0,9A	1,6A	Round tube 1"	19kg	

GEARMOTOR ON TROLLEY

ANJOU ORIGINAL DRIVE (AOD)





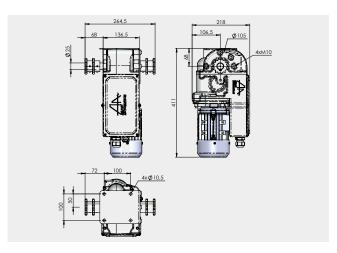
Reference	Torque	Rotation speed	Power	Current at 3 x 400V / 50HZ at 3 x 460V / 60HZ	Current at 3 x 230V / 50HZ at 3 x 280V / 60HZ	Output shaft for	Weight	Price
MEC1211	160 Nm	5 TR / Min	0.25kW	0,9A	1,6A	Square tube 25 x 25 x 1.5 or round tube Ø32mm	28kg	
MEC1213	160 Nm	160 Nm 5 TR / Min 0,25kW	0,9A	1,071	Square tube 25 x 25 x 2	Zong		

SHADE SPREADER GEAR MOTORS

ANJOU LIGHT DRIVE (ALD)







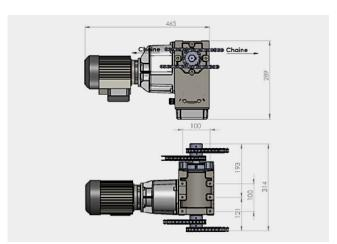
Reference	Torque	Rotation speed	Power	Current at 3 x 400V / 50HZ at 3 x 460V / 60HZ	Current at 3 x 230V / 50HZ at 3 x 280V / 60HZ	Weight	Description	Price	
MEC1551	000 No.	O O TD / Min	0.051.04	0.04	1.64	171	Simple spreader		
MEC1550	280 Nm	280 Nm 2,8 TR /	2,8 TR / Min 0,25kW		0,9A 1,6A		17kg	Double spreader	

SHADE SPREADER GEAR MOTORS

ANJOU ORIGINAL DRIVE (AOD)







Reference	Torque	Rotation speed	Power	Current at 3 x 400V / 50HZ at 3 x 460V / 60HZ	Current at 3 x 230V / 50HZ at 3 x 280V / 60HZ	Weight	Description	Price
MEC1451	000 N	10 TD / Min	0.051.04	0.04	1.64	0.41	Simple spreader	
MEC1450	300 Nm	300 Nm 1,8 TR / Min	0,25kW	0,9A	1,6A	24kg	Double spreader	

ANJOU MANUAL DRIVE (AMD)

Manual gears for roll-up ventilation

A line of reducing gear to mechanise all your roll-up ventilation on your tunnel and multi-span greenhouses. This reducing gear can be operated manually or using a hand-held power tool (not included).

DESCRIPTION:

- · Non reversible transmission under load
- Sealed motor on bearings in a white lacquered aluminium casing with top-up lubrication
- Stainless steel drive shaft
- Manual operation using a crank handle (depending on the model)
- Operation using a hand-held power tool (depending on the model)

ROLLING WITH TELESCOPIC ARM



Reference	Reduction	Maneuver	Position	Input shaft Ø for	Output shaft Ø for	Max winding lenght Ø32	Max winding lenght Ø60	Price
MEC0100	1/8	cranck	static	20mm	telescopic arm	75m	50m	
MEC0101	1/16	cranck			MEC0001 to	90m	65m	
MEC0105	1/23	screwer H17			MEC0008	140m	90m	

DIRECT ROLLING ROUND TUBE



Reference	Reduction	Maneuver	Position	Input shaft Ø for	Output shaft Ø for	Max winding lenght Ø32	Max winding lenght Ø60	Price
MEC0120	1/8	cranck	mobile	26mm	tube 1"	75m	50m	
MEC0121	1/16					90m	65m	
MEC0125	1/23					140m	90m	

DIRECT ROLLING ON A CART



Reference	Reduction	Maneuver	Position	Input shaft Ø for	Output shaft Ø for	Max winding lenght Ø32	Max winding lenght Ø60	Price
MEC0161	1/8	cranck				60m	35m	
MEC0160	1/23	screwer 18V 400tr/mn max or Crankshaft	mobile	For 1" tube junction	tube 1"	100m	55m	

DIRECT ROLLING SQUARE TUBE



Reference	Reduction	Input shaft Ø for	Output shaft Ø for	Max winding lenght Ø32	Max winding lenght Ø60	Price
MEC0122	1/8	21,5 x 21,5mm	tube 25 x 25 x 1,5mm	75m	50m	
MEC0123	1/8		tube 25 x 25 x 2mm	75m	50m	
MEC0124	1-16	20,5 x 20,5mm		90m	65m	
MEC0126	1/23			140m	90m	

MANUAL GEARS

FACADE ROLLING



Reference	Reduction	Maneuver	Position	Input shaft Ø for	Output shaft Ø for	Max rolling height	Max winding lenght Ø60	Price
MEC0140	1/4	cranck	mobile		tube 1" and tube 25 x 25 x 1,5mm		35m	
MEC0144	1/4					0,8m		
MEC0141		cranck	mobile	Built-in	tube 1" and tube 25 x 25 x	2,5m	35m	
MEC0142		Cranck	mobile	crankshaft	1,5mm	3,5m	33111	
MEC0143						4,3m		

SPREADER



Reference	Reduction	Maneuver	Position	Input shaft Ø for	Output shaft Ø for	Max winding lenght Ø32	Max winding lenght Ø60	Price
MEC0102	1/23	cranck fitted with a hook	static					
MEC0152	1/23							

HALF MOON AND GUILLOTINE VENTILATION. HATCH AND FOOD CHAIN (BREEDING)



Reference	e Reduction	Maneuver	Position	Input shaft Ø for	Output shaft Ø for	Max winding lenght Ø32	Max winding lenght Ø60	Price
MEC010		cranck fitted	-4-4:-	fitted with a	Auda a 1"	100	55	
MEC010	1/23 4	with a hook	static	hook	tube 1"	100m	55m	

ANGLE TRANSMISSION



Reference	Reduction	Maneuver	Position	Input shaft Ø for	Output shaft Ø for	Max winding lenght Ø32	Max winding lenght Ø60	Price
MEC0300	1/1	right	static	junction tube 1"	telescopic arm			
MEC0302		left			telescopic arm			
MEC0301		right			tube 1"			
MEC0303		left			tube 1"			



MANUAL GEARS ACCESSORIES

CRANK



Reference	Туре	Extremity	For reducer	Dimension	Price
MEC0203	.,,,,,	tubular for 1"	MEC0120/0121/0123/0160		
MEC0207	Crankshaft	tubular for 25x25x1,5' tube	MEC0122	size 0,45m	
MEC0210	cranck	fitted with a hook		sleeve size 1,10m	
MEC0211			MEC0102/0103/0104	sleeve size 1,50m	
MEC0212				sleeve size 2,00m	
MEC0213				sleeve size 2,50m	
MEC0214	cranck	fitted with a hook	MEC0102/0103/0104	sleeve size 0,60m	
MEC0201	cranck		MEC0102/0103/0104/152/105		
MEC0202	cranck		MEC0100/101		
MEC0200	ring		MEC0152/0102/0103/0104		

SLEEVE



Reference	Reducer	Tuno	Cytropoity	For reducer	Price
	Reducer	Туре	Extremity	For reducer	Price
MEC0025		sleeve	Ø28	MEC0001 to MEC0006	
MEC0027			Ø26		
MEC0026		sleeve	25 x 25 x 1,5	ME00001 to ME00006	
MEC0035			25 x 25 x 2	MEC0001 to MEC0006	
MEC0028		sleeve	Ø60	junction Ø26	
MEC0036		sleeve	Ø55	MEC0141 to MEC0144	
MEC0130		sleeve	Ø26	MEC0120/0121	
MEC0131		sleeve	25 x 25 x 1,5	MEC0120/0121	
MEC0134			25 x 25 x 2	MEC0120/0121	
MEC0132	1/23	Screwer kit	H27	MEC0109/0160/0124/0125/0126	
MEC0133		Cart		MEC0109	



Reference	Max rolling height	Max Ø32 single double rolling lenght	Max Ø60 single double rolling lenght	Max Ø60 tube double rolling lenght	Length closed	Lenght open	Price
MEC0001	1,40 m	125 m	75 m	45 m	0,90 m	1,10 m	
MEC0002	2,00 m	125 m	75 m	45 m	1,10 m	1,45 m	
MEC0003	2,40 m	125 m	75 m	45 m	1,30 m	1,90 m	
MEC0004	3,20 m	125 m	75 m	45 m	1,50 m	2,40 m	
MEC0005	3,60 m	125 m	75 m	45 m	2,10 m	2,60 m	
MEC0006	4,20 m	125 m	75 m	45 m	2,10 m	3,20 m	



Reference	Entry tip	Exit tip	Input shaft Ø for	Thickness flat bar	Drive	Price
MEC0030	Round	Round	20 mm			
MEC0031	Flat bar	Round	20 mm	14 mm	2 cones male / female at 180°	
MEC0032	Flat bar	Flat bar		14 mm	100	

IRRIGATION CART MANAGEMENT

POLYRAMPE

- 230V power supply
- Up to 10 solenoid outputs
- 0-100% speed adjustment
- · Front, back and safety limit switch input
- Metering input (sectorisation) encoder / plot
- · Variable drive fault input
- · Manual mode using the switches on the front
- 1 communication bus to the variable drive
- 1 Ethernet nort
- 1 embedded web site for programming and manual mode from a mobile support

PR00270



ONLY COMPATIBLE WITH THE VARIABLE DRIVE BOX BELOW

VARIABLE DRIVE BOX

- 1 main switch 2 x 10
- 1 N+6A circuit breaker
- 1 ATV12 0.37kW variable drive
- 1 Marked connection terminal block
- 1 set of cable glands

Box to be installed next to the irrigation cart motor

PR00271







NANORAMPE NG

- 4 speeds available for moving the watering boom
- Control of a watering solenoid valve
- Automatic return cycle with watering
- Manual mode (without watering)

PR00216

Devices intended for the management of watering booms. Controls a three-phase 230V motor to move the boom.

SELECTION GUIDE

ANJOU AUTOMATION proposes several ranges of programmers and watering computers for professional use. All these products have been developed on the basis of producers' requirements.

POLYPROG 12

- 12 to 48 channel electronic programmers
- · Color-touch screen
- Upgraded manual function
- · Time or percentage irrigation
- · Embbeded website



Applications: greenhouses, hydroponic culture, fertiliser injection and EC/pH monitoring, technical applications

ANJOU FERTIL DIRECT

- Anjou Fertil is a direct injection station (venturi), using the network pressure, with flow rates ranging from 3 to 20 m3/h.
- Available in four versions:
- 3 up to 6 m3/hr
- 6 up to 9 m3/hr9 up to 15 m3/hr
- 15 up to 20 m3/hr

MICROFERTI

- Controller for simplified fertilisation management, 3 fertilisers and 1 acid, EC and pH monitoring, alarms.
- · Very easy to use.



Applications: greenhouses, hydroponic culture, fertiliser injection and EC/pH monitoring, technical applications

ANJOU FERTIL BAC DE MELANGE

 The ANJOU FERTIL mixing tank station is an injection power station with a venturi and mixing tank system, for flow rates from 2 to 30m3/hr.

NERO

- 6- to 96-channel computer
- "Super programmer" or "Irri-Ferti station" version
- Compact and user-friendly (large graphic screen)
- 6 fertilisers and 40 groups
- Switch on each channel, remotable modules, time or volume management, integrated reports,
- SENTINELLE compatible



Applications: greenhouses, hydroponic culture, fertiliser injection and EC/pH monitoring, technical applications

ANJOU FERTIL BYPASS

- ANJOU FERTIL BY PASS STATION: Direct injection system especially adapted to high flow rates (20 to 100m3/h).
 Available in version:
- 3 to 100m3/hr. Consult us.







POLYPROG 12 - MICROFERTI

POLYPROG 12

- 12 standard solenoid valves with extension possible up to 48
- · Pump/motor relay control.
- · Possibility of managing 8 extra pumps
- 12 irrigation groups
- · 3 irrigation stations available
- 1 pause input to suspend irrigation
- · Management of a Solar meter
- 6 analogue inputs: 3 temperature and 3 hygrometry / tensiometer
- · Management of 3 dry contact inputs
- Up to 12 valves operated simultaneously
- · Manual start up of a group
- · Independent time per valve

- · Setting of valve times to the second
- · Sequential programming
- · Filling, irrigation and rinsing step.
- · Group start up modes:
- Set time
- Cyclical
- Calendar
- Solar meter
- Dry contact
- Analogue
- Safety

PRO1280



EXTENSION POLYPROG 12

1st extension module -12 channels, relay output to switch from 12 to 24 channels, supplied in a box with a 24Vac transformer

PR01220

Following extension module, 12 channel relay outputs (maximum 48 channels per POLYPROG 12 programmer)

PR01221

Control module - 8 motors / fertilisation channels

PR01222

MICRO'FERTI

MICRO'FERTI: BOWED CONTROLLER FOR SIMPLIFIED FERTILIZATION CONTROL

- Control of 3 fertlizers and 1 acid with EC and pH sensors (Venturi version)
- Control starting on 2 ON/OFF inputs (2 groups of set points)
- · Control of EC/pH alarms : one alarm relay
- 1 pump relay output
- Digital calibration of the EC/pH sensors. An easy device to use, espacially suitable for small
- Fully equipped box + EC/pH transmitters + EC sensor + pH sensor

Micro'Ferti

PR01020

0-10V interface for controlling 2 variable speed metering pumps

PR01003

Option: Solar meter, change in EC in relation to sunshine (CAP0013)



ANJOU FERTIL DIRECT

STATION OF DIRECT INJECTION FERTLIZERS / ACID

ANJOU FERTIL station is a central injection of fertilizer / acid for the conduct of the fertilization in hydroponic culture. Venturi-based technology, it uses the pressure of the existing network and allows flow rates ranging from 3 to 20m3 /h. It has two basic lines of injection (fertilizer or acid) and locations for 2 additional lines are available. ANJOU FERTIL can host MICROFERTI or OSCAR controllers and their probes to ensure control of the conductivity (fertilizer) and pH (acid) effectively. From simple installation and reduced maintenance, ANJOU FERTIL comes in 4 versions depending on the flow capacity of the installation:

- 3 to 6 m3/h
- 6 to 9 m3/h
- 9 to 15 m3/h
- · 15 to 20 m3/h

Direct station 3-6 m3/h, 2 lines of injection (without controller)

Direct station 6-9 m3/h, 2 lines of injection (without controller) STD0002

Direct station 9-15 m3/h, 2 lines of injection (without controller) STD0003

Line of additional injection

STD0010

Suction strainer

STD0015

ANJOU FERTIL BAC DE MÉLANGE

FERTILISER / ACID INJECTION STATION WITH MIXING TANK

The ANJOU FERTIL station is a fertiliser / acid injection station for the management of hydroculture crop fertilisation. Based on the Venturi technology and fitted with a 225 litre mixing tank, it allows flow rates from 2 to 30 m3/h. As standard it has 3 injection lines (2 fertiliser + 1 acid) and positions for 2 additional lines are available. ANJOU FERTIL allows the use of the OSCAR controller as well as its probes in order to provide efficient EC (fertiliser) and pH (acid) conductivity regulation. Frame extension for premixing valve and priming pump



ANJOU FERTIL BY PASS

SPECIAL LARGE FLOW DIRECT INJECTION SYSTEM

The AnjouFertil By-Pass station is a direct injection station specially suited for large flows. ANJOU FERTIL allows the use of the OSCAR controller as well as its probes in order to provide efficient EC (fertiliser) and pH (acid) conductivity

Available in versions:

• From 3 to 100 m³/h. Contact us.





NERO

The NERO is a next generation fertilisation-irrigation management computer. An upgrade from the OSCAR, it has kept the use logic while including additional functions.

It has a colour touch screen and an embedded website providing the best browsing and the possibility of monitoring your installation remotely. Compatible with SENTINELLE, the NERO is perfectly adapted to new or refurbishment projects. Its USB port can be used for easy software updates (new version, added function).

In its superprogrammer or fertilisation computer configuration, the NERO can also be directly installed on your fertilisation frames.



FERTILISATION-IRRIGATION

- From 14 to 94 solenoid valves
- Management of up to 4 fertilisation stations (2 standard + 2 optional)
- Management of 8 static outputs for injection lines or 4 0-10V dosing pumps
- Up to 40 irrigation groups

SUPERVISION

- · Compatible with SENTINELLE
- Embedded website via 4G access (see page 22-23)


THE ADVANTAGES

- · Station status display,
- Easy icon menu and setting access
- · Value entry using a numeric keypad
- Setting backup and restore using the embedded website
- Software and configuration upgrades using a basic USB thumb drive
- Virtual manual mode: AUTO/0/MANUAL switches for the solenoid valves included on the screen

On its 5 inch colour touch screen, browsing through the NERO settings is fluid. The NERO includes one month of archives (alarms, events, statistics).









♦ IRRIGATION

NERO: FERTI-IRRIGATION MANAGEMENT

Complete control box for 16 channels (2 motors + 14 valves) PRO1400



Irri / Ferti station module, 1 board, 8 inputs/ 8 outputs "Venturi version"

PR01001

Irri / Ferti station module, 1 board, 2 outputs 0 / 10 V (1 acid / 1 fertiliser)

PR01003

Module with 16 additional channels

PRO1007

8 dry contacts inputs / 8 analogs inputs module

PRO1008

Drainage / pre-mixing module

PRO1015

Soil moisture sensor 4/20 mA

PR01016

EC sensor, 0-10 mS / cm, screw mounting, excl. Mounting

PR01011

pH sensor, 0-10, screw mounting, excl. Mounting

PRO1012

Interface EC sensor module, digital calibration

PR01013

Interface PH sensor module, digital calibration

PR01014

Paddlewheel Flow Sensors + support DN50

STD0051

NERO: ADDITIONAL STATIONS

2 additional stations managed by the NERO

PR01410

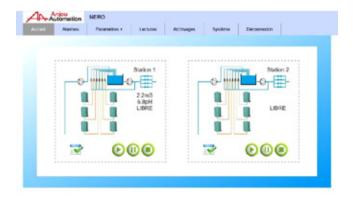
FUNCTIONS

- Up to 40 groups
- · Control of 6 to 94 valves
- · Control of 2 to 18 motors (mastervalve, pump, stirrers, etc)
- · Control of 2 stations (standard) + 2 optional
- · Simultaneous or sequential valve control
- · Watering by time or by volume, valve optimisation module
- · Starting at staticd times, cyclically or by date
- · EC and pH control:
- Control of 6 fertilisers + 1 acid in the "venturi" version
- Or control of up to 3 fertilisers and 1 acid in the "variable speed pump" version
- Change to the EC according to the solarmeter
- Control of a mixing tank (filling, pre-mixing, and sunlight, draining)
- · Alarm management
- Forced operation switches on every output (automatic / 0 / manual)
- · Balance module with saving over 4 weeks
- · Drainage and pre-mixing options available

NERO: REMOTE ACCESS

See CONNECTIVITY tab

Web site view



Pumping control cabinets with network flow and pressure regulation

These three devices are used to start up pumping and monitor the network. They inform you of any incident arising on the installation.

- Managed by controller with parameter setting via screen and front panel keypad.
- · Extremely user-friendly, easy access to all parameters.
- Integrated link with variable speed drive, parameter adjustment from controller.



MONOPUMP MANAGEMENT

- Pressure management using a variable speed drive control on the pump motor
- Variable flow rate management to stop the pump
- Start using a set point or a remote control using a text message
- · Alarm threshold management
- Management of 3 programmes: set points, thresholds, etc

MULTIPUMP MANAGEMENT

- Pressure or flow management using a variable master pump with the addition of 1 to 6 staticd or variable pumps.
- Flow management to trigger and stop the pumps
- · Minimum pressure maintained using a Jockey pump
- · Other features identical to the Monopump version

GSM MODEM OPTION FOR VARIO'POMPE NG

- · Remote start and stop control
- Modification of pressure setpoints
- · Reading of the operating status (pressure value, motor data)
- · Management of alarms

COMPLETE KIT FOR MONOPUMP MANAGEMENT (VIZIA + VARIABLE SPEED DRIVE + PRESSURE SENSOR + GSM MODEM)

Cabinet 3kW - 7,2A max

APR0100

Cabinet 4kW - 10A max

APR0101

Cabinet 5,5kW - 13A max

APR0102

Cabinet 7,5kW - 16A max

APR0103

Cabinet 11kW - 24A max

APR0104

Cabinet 15kW - 32A max

APR0105

Cabinet 18kW - 37A max

APR0106

Cabinet 22kW - 44A max

APR0107

Cabinet 30kW - 61A max

APR0108

Cabinet 37kW - 73A max APR0109

AI KOTO)

Cabinet 45kW - 90A max

APR0110

Cabinet 55kW - 106A max

APR0111

Cabinet 75kW - 147A max

APR0112

Cabinet 90kW - 177A max

APR0113

Cabinet 110kW - 212A max

APR0114

Cabinet 132kW - 260A max

APR0115

Cabinet 160kW - 315A max

APR0116









4-20mA pressure sensor



GSM modem

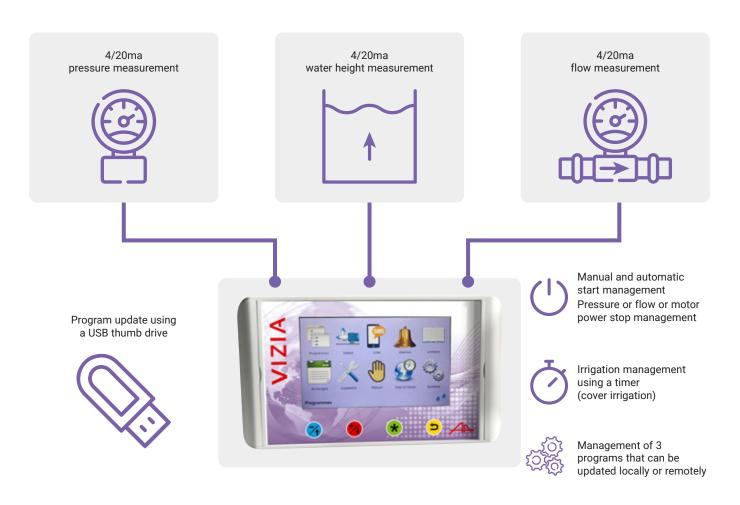


Variable speed drive

Delivered next to the cabinet
(IP55)



Built into a sheet metal cabinet





Management of 1 to 7 pumps (1 to 7 pumps on variable drives) Management of 1 jockey pump (staticd or variable) Management of 1 priming pump



Management of pressure - flow level - pump fault, etc. alarms



Contact output reporting level 3 threshold, flow thresholds, alarms, current program. RJ45 port to read and backup settings using an embedded website



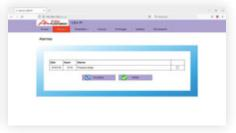
Using GSM 3G/4G modem

Start and stop program change Alarm reset Irrigation network and motor data reading Management of up to 10 users

- Remote access embedded website option
- Management of all VIZIA settings, configuration backup
- 2-year subscription (M2M SIM card not included) CLI1662







Ö

DIRECT / PROGRESSIVE START-UP

PUMP START-UP UNITS POMPY NG

Electromechanical version, 1 to 15 kW, robust build, no electronics

- Voltage surge protection
- AUTO/OFF/MANUAL function

POMPY NG 2,2kW - 5A max

POMPY NG 4kW - 9A max

POMPY NG 5,5kW - 12A max

POMPY NG 7,5kW - 16A max

POMPY NG 11kW - 25A max

POMPY NG 15kW - 32A max

- · Remote control input
- · Fault display

DIRECT

IRI0300

IRI0301

IRI0302

IRI0303

IRI0304

IRI0305

Options:

- Run-dry
- · Flow rate and pressure
- · Safety devices
- · Gradual starter

PROGRESSIVE

POMPY NGDP 2,2kW - 5A max

IRI0310

POMPY NGDP 4kW - 9A max

IRI0311

POMPY NGDP 5,5kW - 12A max

IRI0312

POMPY NGDP 11kW - 25A max

IRI0313

POMPY NGDP 15kW - 32A max

IRI0314

POMPY OPTIONS

Run-dry detection by electrodes

IRI0330

HP/LP safety timeout

IRI0332

LP filtering timeout

IRI0334

Flow switch unpriming timeout

IRI0336

Clock

IRI0338

Timer

IRI0340

32 A master switch

IRI0342

ACCESSORIES

PRESSURE SWITCHES

For high or low pressure safety system

Pressure switch 10-30 bars

IRI0070

Pressure switch 4-17 bars

IRI0071

Pressure switch 1-10 bars

IRI0069

PRESSURE SWITCH WITH POINTER

- Weatherproof, moulded aluminium case, diameter 114 mm.
- Measurement display and 2 adjustable thresholds on dial.
- Output on 2 changeover contacts, measuring 0/25 bar.

Pressure switch with pointer 0/25b

IRI0072



ELECTRODE LEVEL GAUGE

Inox

Electrode level gauge

IRI0085



MICRO START

START-UP ITEM (STATOR / STAR-TRIANGLE)

- · Adjustable startup timer
- Adjustable pressurisation time
- High and low pressure safety system management
- · Integrated remote control
- LED mimic panel (faults, startup, LP, HP)

Automate Start

IRI0103



ALIM START

400/24VAC POWER SUPPLY UNIT

• Protection by fuse + integrated varistors

Power supply ALST15

IRI0105



CABINETS WITH PROGRESSIVE START-UP

CABINETS WITH PROGRESSIVE START-UP

Cabinet with progressive start-up. Management with an automaton which ensure the HP / BP security. Avoids "water hammers" and prolongs the service life of the facilities

Cabinet with progressive start-up 15kW -32A max

APR0001

Cabinet with progressive start-up 22kW -47A max

APR0002

Cabinet with progressive start-up 30kW -62A max

APR0003

Cabinet with progressive start-up 37kW -75A max

APR0004

Cabinet with progressive start-up 45kW -88A max

APR0005

Cabinet with progressive start-up 55kW -110A max

APR0006

Cabinet with progressive start-up 75kW -140A max

APR0007

Cabinet with progressive start-up 90kW -170A max

APR0008

Cabinet with progressive start-up 110kW -210A max

APR0009

OPTIONS FOR PROGRESSIVE START-UP CABINETS

No-flow shutdown

IRI0049

Voltmeter

IRI0054

Unpriming

IRI0050

40 A differential switch

IRI0056

24-hour timer

IRI0051

63 A differential switch

IRI0057

24-hour clock

IRI0052

Resistor safety device

IRI0058

Time counter

IRI0053

Threshold ammeter

IRI0067







880 rue Léo Baekeland - B.P. 57 85290 Mortagne-sur-Sèvre - FRANCE Tél. 02 51 63 02 82 - Fax 02 51 63 02 83 contact@anjouautomation.fr

